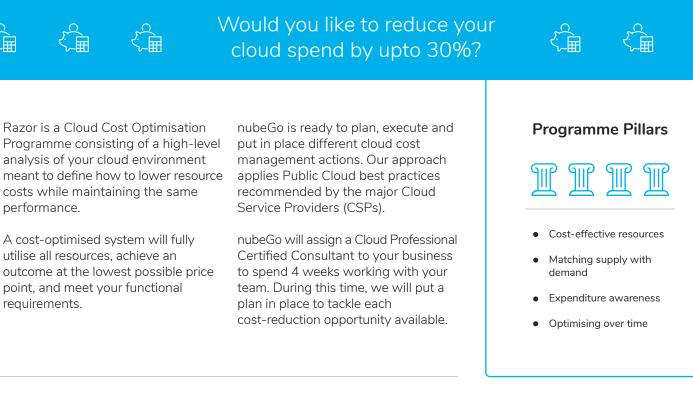
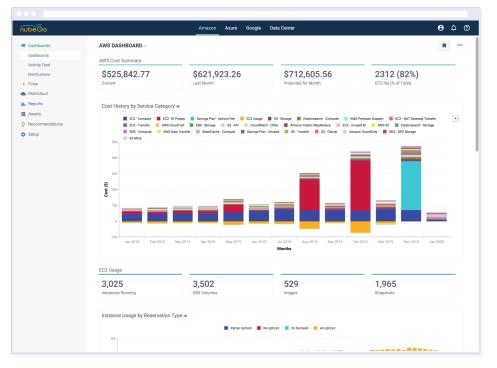
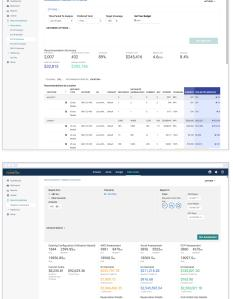
Razor Cloud Cost Optimisation Programme





CloudHealth





Copyright © 2020 nubeGo :: Features, benefits and pricing presented depend on system configuration and are subject to change without notice. nubeGo disclaims any representation, warranty or other legal commitment regarding its services except for those expressly stated in a nubeGo services agreement. All other trademarks, service marks, images, products and brands remain the sole property of their respective holders and do not imply endorsement or sponsorship :: June 7, 2020 ::

This is a risk-free programme

What does this mean?

How does it work?

We only charge a percentage of your cost savings throughout the next year.

Once the programme's results have been

Similar to a Tax-Advisor, we charge only if we help you save money. There are no hidden fees.

As an example if you have a yearly bill of obtained, we'll give you a detailed breakdown of \$100,000 and we can reduce this to \$80,000 all the cloud control actions needed to lower your prorated during the first 4 weeks, then you will pay a fixed percentage of the \$20,000 savings in 12 instalments.

Timeline

costs.



nubeGo integrates your cloud accounts with CloudHealth in order to get detailed understanding of every asset deployed to date.

Billing and CUR: nubeGo request to enable detailed billing and create a Cost and Usage Report.

IAM Permissions: We need read-only permissions to the respective billing reports and bucket. We only need to deploy these permissions in the central o master payer account.

Reporting Platform Access: We configure access to CloudHealth for you and your team so that you can access your reports 24/7.

nubeGo provides a detailed summary of your assets and generates reports which are daily updated with your current usage.

As a customer, you are able to visualise this and enable filters if you need to drill down and export in PNG or CSV format.

If you have enabled tagging for your assets, you can also build custom reports and compare between environments, projects, business units, etc.

During the analysis phase, nubeGo builds a detailed report which includes specific actions including names, region, availability zone for you to easily identify assets to be considered.

nube


- Recommendations: Savings Plans
- Recommendations: Reservations (Reserved Instances)
- Recommendations: RightSize .
- Recommendations: Elasticity
- Actions: Delete unnecessary Storage •
- Actions: Terminate Instances unused
- Actions: Modify storage class

Optional Add-On Services

If you need resources to implement the recommendations arising from +1 the programme, nubeGo can provide you with a team of certified professionals to take care of this for you. For AWS, Google Cloud y/o Microsoft Azure.

If you'd like to continue using CloudHealth beyond your initial engagement with us, nubeGo can provide this service by charging only 5% monthly of your cloud provider infrastructure fees for managing and implementing the service for you. In case you have AWS as your cloud provider, nubeGo will manage your account billing for no extra charge.

If you'd like to get a more complete support offer from the nubeGo team, learn more about our NCMS (nubeGo Cloud Managed Services) offer!. Only available for AWS.



To know more visit our website www.nubego.io/razor





+2

+3

